### **REPLACEMENT PARTS MANUAL**

NOTICE Document contains Sticky Notes – Open with Acrobat Reader DC or later.

## OIL FIRED FURNACE MODELS FLR085D36A, FLR110D48A, FLR140D60A

Manual 2110-909

Revision E Date 04-06-92

Supersedes 12-03-91

\*\*\*\*\* \* GENERAL NOTES \* \*\*\*\*\*

\*Revised and/or additional pages may be issued from time to time. \*A complete and current manual consists of pages dated as shown in the following index.

#### \*\*\*\*\* \*\* \*\* INDEX \*\*\*\*

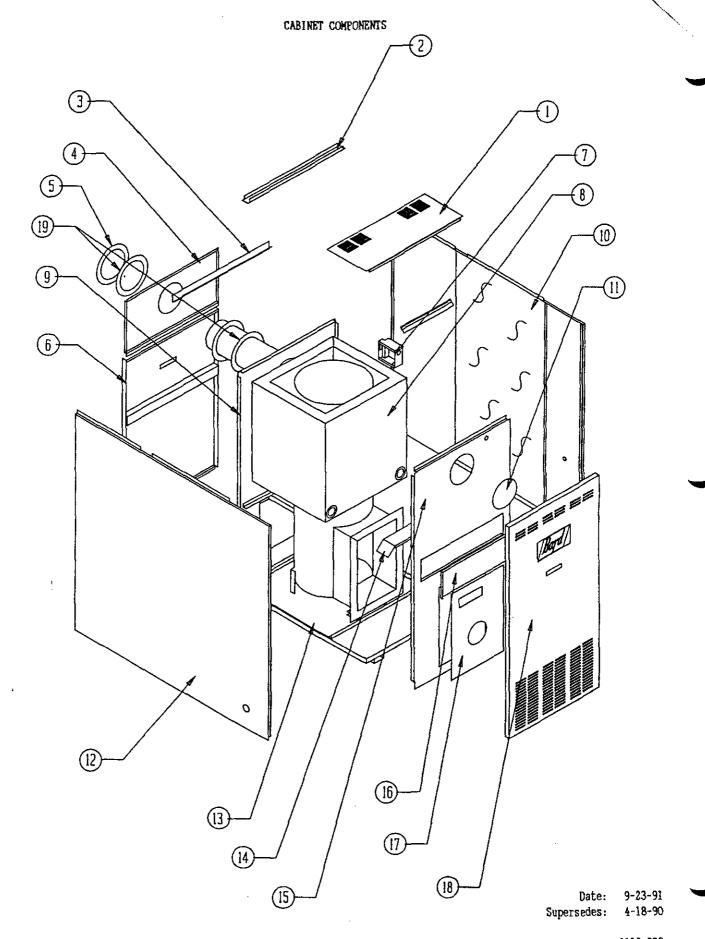
Page Description	Page	Date	<u>Supersedes</u>
Cabinet ComponentsExploded View	1	9-23-91	4-18-90
"Usage List	2	4-06-92	9-23-91
Functional ComponentsExploded View	3	9-23-91	1-03-91
"Usage List	4	4-06-92	1-03-91
Burner ComponentsLayout	5	12-03-91	4-18-90
"Usage List	6	12-03-91	1-03-91

\*\*\*\*\* \*\*\* IMPORTANT \*\*\* \*\*\*\*\*

Contact the installing and/or local Bard distributor for all parts requirements. Make sure you have the complete model and serial number available from the unit rating plate.

BARD MANUFACTURING COMPANY

BRYAN, OHIO 43506



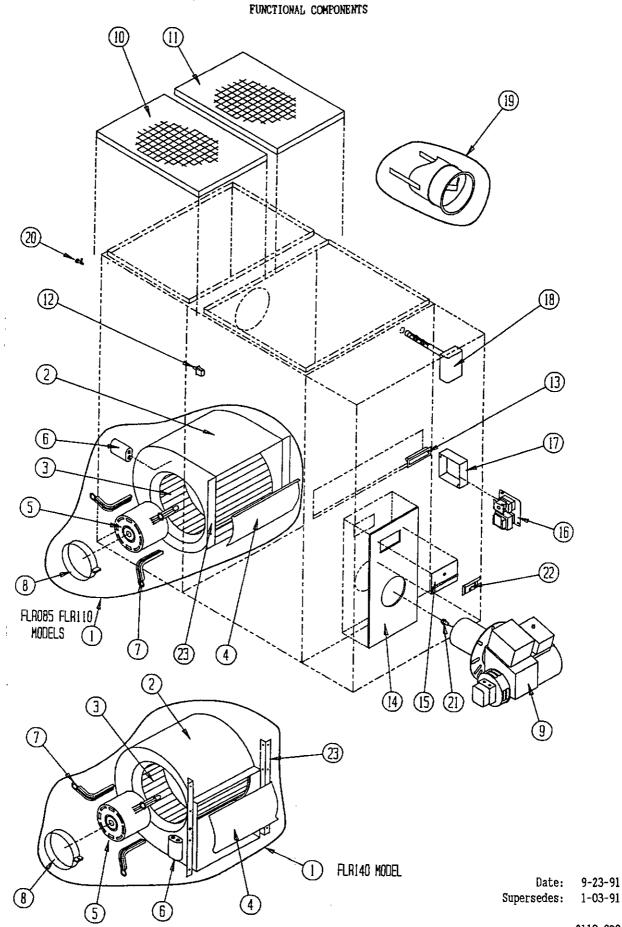
1

#### CABINET COMPONENTS

Dwg. No.	Part No.	Description	FLRO85D36A	FLR110D48A	FLR1 40D60A
	106-126	Top Fill	X		
1 2	106-128 164-536	Top Fill Top Channel	X	x	X
2	164-537	Top Channel	n	x	
3	540-189	Filter Support	X	X	
3	540-175	Filter Support			x
4	108-082	Upper Back	X		
4	108-083	Upper Back		x	
4	108-085	Upper Back			x
5	166-007	Smoke Pipe Collar 6"	2	2	2
6	552-219	Blower Door	X	x	
6	552-197	Blower Door			x
7	116-084	Rear Junction Box	X	x	X
8	171-169	Heat Exchanger Assembly	Х		
		(Includes combustion chamber part No. 7090~005) (1)			
8	171-170	Heat Exchanger Assembly		x	
		(Includes combustion chamber part No. 7090-005) (1)			
8	171-177	Heat Exchanger Assembly			
		(Includes combustion chamber part No. 7090-003) (1)			x
9	521-208	Blower Partition	X		
9	521-210	Blower Partition		x	
9	521-171	Blower Partition			X
10	501-246	Right Side	Х		
10	501-248	Right Side		x	
10	501-222	Right Side			ХХ
11	142-029	Flue Cover	X	x	
11	NA				Х
12	501-247	Left Side	Х		
12	501-249	Left Side		x	
12	501-223	Left Side			x
13	127-175	Base	х	x	
13	127-180	Base			X
14	168-048	Air Baffle	X		x
14	168-049	Air Baffle		X	
15	520-207	Burner Partition	X		
15	520-209	Burner Partition		x	
15	520-197	Burner Partition			X
16	542-037	Clean Out Cover Plate	X	x	
16	542-038	Clean Out Cover Plate		·	Х
17	161-027	Front Plate Assembly	X	x	
17	161-029	Front Plate Assembly			<u>X</u>
18	152-184	Burner Door	X		
18	152-185	Burner Door		X	
18 19	152-198 1921-006	Burner Door Smoke Pipe Gasket 6"	2	2	<u>x</u> 2

(1) Combustion chamber part No. 7090-005 and 7090-003 may be ordered separately.

Date: 4-06-92 Supersedes: 9-23-91



2110-909 Page: 3

#### FUNCTIONAL COMPONENTS

Dwg. No.	Part No.	Description	FLRO85D36A	FLR110D48A	FLR140D60A
1	900-054	Blower Assembly		х	
1	900-157	Blower Assembly	X		
1	900-158	Blower Assembly		<u>X</u>	
2	151-073	Blower Housing Assembly	X		
2	151~082	Blower Housing Assembly		Х	
2	5152-050	Blower Housing Assembly (1) Blower Wheel			<u>×</u>
3	5152-014		X		
3	5152-053	Blower Wheel			Х
3	5152-059	Blower Wheel		X	
4	144-128	Diffuser Diffuser	х		
4	144-129 NA			Х	
<u>4</u> 5	NA 8105-036	Diffuser (1) Notor 1/3 hp.ccw	X		Х.
5	8105-038	Notor 1/2 hp cw	^	x	
5	8100-018	Motor 3/4 hp 115C ccw PSC		Î	w.
6	8552-002	Capacitor 5/370	x		X
6	8552-004	Capacitor 7.5/370	Â	x	
6	8552-026	Capacitor 15/370			x
$\frac{1}{7}$	8200-034	Notor Mount Arm	3	3	
1 1	8200-035	Motor Mount Arm			3
8	8200-033	Motor Mount Band	X	x	x
9	9020-018	Oil Burner	X	X	
9	9020-019	Oil Burner			x
10	7003-020	Permanent Filter 11.5 x 17 x 1	I		
10	7003-021	Permanent Filter 10 x 20 x 1		1	
10		Not used on 140 model			
11	7003-016	Permanent Filter 13 x 20 x 1		1	2
11	7003-020	Permanent Filter 11.5 x 17 x 1	1		
12	8406-013	Door Switch	х		
12	8406-047	Door Switch		X	х
13	1171-025	Door Pull	2	2	2
14	19 <b>2</b> 1-021	Front Plate Gasket	X	x	
14	1921-022	Front Plate Gasket			x
15	142-027	Inspection Door Hinge	X	X	X
16	8201-006	Fan Center (2 speed relay)	X	X	X
17	8614-039	Front Junction Box	X	<u> </u>	x
18	8402-042	Fan/Limit Control	<u>x</u> .	X	x
19	8601-031	Barometric Damper	<u>x</u>	X	х
20	1171-012	Flush Cabinet Latch	X	<u> </u>	х
21	9011-001	Nozzle .75 GPH 80 Degree	X		
21	9011-003	Nozzle 1.00 GPH 80 Degree		х	
21	9011-006	Nozzle 1.25 GPH 80 Degree			<u> </u>
22	142-026	Inspection Door Cover	<u>X</u>	<u>X</u>	X
23	104-783	Blower Angles	2	2	
23	104-794	Blower Angles 2 part No. 5152-050 includes bousing diffuser and	<u></u>		2

(1) Balloon No. 2 part No. 5152-050 includes housing, diffuser, and blower wheel part No. 5152-053.

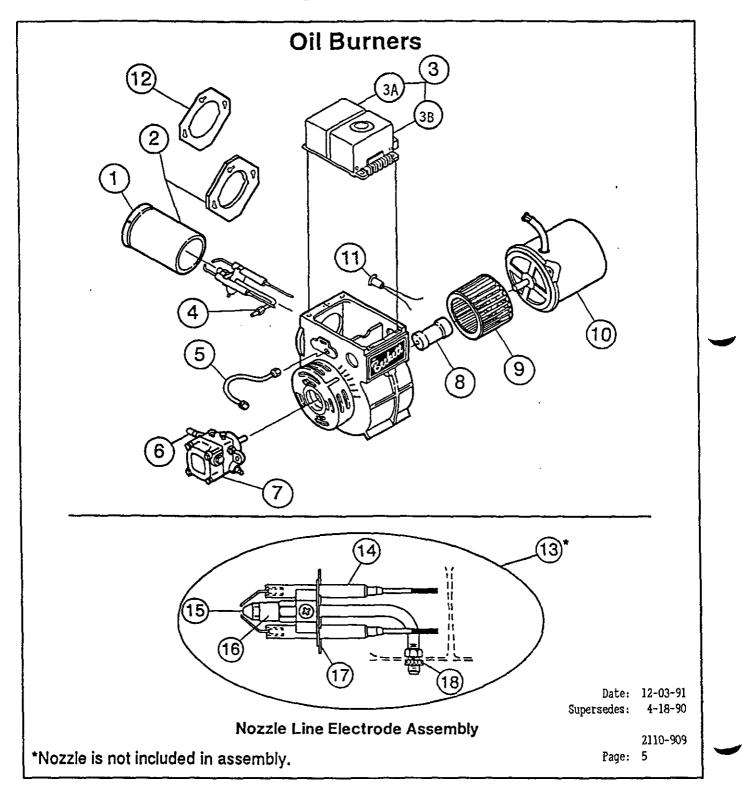
Date: 4-06-92

Supersedes: 1-03-91

Page: 4

Beckett BURNER COMPONENTS

# **Burner Replacement Parts**



#### BURNER COMPONENTS

Dwrg. No.	Bard Part No.	Supplier Part No.	Description	FLR085D36A	FLR110D48A	FLR1 40D60A
1	9022-003	F3	Head	X	х	
1	9022-034	F4	Head			X
2	9022-019	51236009BK	Air Tube and Flange Assy. 5-1/2" Insertion	X	X	X
3	<mark>)9022-036</mark> _	40100-02-BK	Primary Control and Ignitor Assembly *	x	X	x
3A	9022-037	14280-S0-S	Interrupted Duty Ignitor Only	x	X	x
<u>3B</u>	9022-038	14290-02-AOS	Primary Control Only	x	<u> </u>	х х
4	9022-007	571801	Bulkhead Fitting	X	X	x
5	9022-008	5636	Connector Tube	x	<u> </u>	X
6	9022-009	2256	Pump Outlet Elbow	X	<u> </u>	х
7	9022-010	24600	Pump, Single Stage	x	<u> </u>	x
8	9022-011	2454	Coupling	X	Х	X
9	9022-012	24590	Blower	<u>×</u>	<u>X</u>	Х
10	9022-013	2456U	Motor 1/7 HP 3450 RPM	<u>x</u>	X	X
11	9022-039	40153-SO-E	Cad Cell Assembly**	х	х	х
	9022-040	144075	Cad Cell Eye Only	R	<u> </u>	х
12	9022-024	3616	Mounting Flange Gasket	x	<u>x</u>	x
13	9022-015	NL72YH	Nozzle Line Electrode Assembly	x	X	<u>x</u>
14	9022-017	5780	Electrode Insulator Assembly	x	X	X
15	9011-001		Nozzle .75 GPH 80 degree A	x		
15	9011-003		Nozzle 1.00 GPH 80 degree A		х	
15	9011-006		Nozzle 1.25 GPH 80 degree A			<u>x</u>
16	9022-016	213U	Nozzle Adapter, Single	x	X	x
17	9022-023	3384P	Static Plate 3-3/8"	х	х	
17	9022-035	3383P	Static Plate 2-3/4"			x
18	9022-018	3666	Bulkhead Fitting Locknut	x	X	X

\* Includes 9022-037 interrupted duty ignitor, 9022-038 primaty control, and 9022-039 cad cell assembly. \*\* Includes 9022-040 cad cell eye.

۰.

Date: 12-03-91 Supersedes: 1-03-91

### 2110-909 Page: 6

